


Marylebone Square, Marylebone

Price £6,000,000





Spanning five floors, Marylebone Square Is an exclusive residence with just 54 one to three-bedroom apartments. Each residence is crafted around a central atrium, ensuring every apartment enjoys dual aspects. Step into a world of sophistication as the private Inner Courtyard replaces conventional dim hallways with a luminous indoor garden and a glass ceiling.


Description:

Marylebone Square presents a unique chance to join the legacy of aristocratic estates in Central London. A modern interpretation of a classic London mansion, this thoughtfully designed building seamlessly integrates with the local architecture.

These refined and elegantly designed homes, conceived by developers Concord London and Simon Bowden Architects, boast generous space with an intimate ambiance. With floor-to-ceiling windows and glass sliding doors, natural light floods the living spaces, enhancing the open-plan layout-an ideal setting for gatherings.

Additionally, residents benefit from a 24-hour concierge service. Welcome to a residence where heritage meets contemporary luxury.









Features

- 2 Bedrooms
- 2 Bathrooms
- 1 Living room 24 `hrs concierge

Location:

Marylebone Square marks a new chapter in London's evolving narrative, situated between the Portman Estate and the Howard de Walden Estate. This prime location, previously untouched, now captures the essence of its prestigious surroundings with a contemporary interpretation of a classic London mansion.

Marylebone stands as a distinctive gem, offering more charm than Fitzrovia and greater diversity than Mayfair. Positioned conveniently, you have easy access to Paddington, Marylebone, Marble arch, and Baker Street Stations. Its centralised location is contrasted by its leafy surroundings, creating a village-like intimacy. Additionally, the nearby Bond Street Underground provides a gateway to the Elizabeth line, ensuring seamless connections to Heathrow and beyond.

Additional Information:


Square Footage: 1,472 sq ft Balcony Footage: 76 sq ft

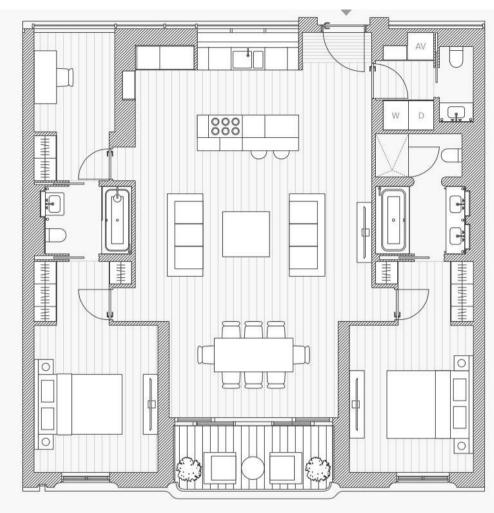
Leasehold 999 years

Service Charge Estimated £9.50 - £10.50 per sq

ft per annum

Completed and Ready to move in We have other units available in this development, kindly contact us for more information.






MARYLEBONE SQUARE



Living/kitchen/dining	6.3m × 10.0m
Master bedroom	3.3m × 3.9m
Master bathroom	2.4m × 3.2m
Bedroom 2	3.3m × 3.9m
Ensuite 2	2.3m × 1.8m
Study	2.1m × 3.9m
Guest bathroom	0.9m × 2.0m
Total*	130m²
	1,399sqft
Balcony*	7.0m²
	64saft





Global 1
23 Berkeley Square
London W1J 6JE

T: +44 (0)20 3355 0191 W: www.theglobal1.com